

Introduction _

The ZT-2053 offers 14 digital input channels which can be used for either dry or wet contact. Its effective distance for dry contact is up to 500 meters. All channels are able to be used as 16-bit counters. The ZT-2053 includes 14LED indicators to display the channel status as well as 4 kV ESD protection and 3750 Vrms intra-module isolation. Users can easily to configure the module address, protocol, checksum, ZB-PID and ZB-channel settings using a combination of rotary and DIP switches.

System Specifications .

Communication Interface	
Wireless Standards	ZigBee 2007 Pro
Transmission Power	11 dBm (FCC Certificated) (Max 19 dBm)
2.4 GHz Antenna	5 dBi Omni directional
Transmission Range (LoS)	700 m (Typical)
Certification	CE/FCC, FCC ID
Max. Slaves in a ZigBee Network	255
ZB-100R/ZB-100T Support	-
Protocols	Supports DCON and Modbus RTU Protocols
Hot Swap	Rotary and DIP switch
LED Indicators	
Power	1 LED, red
ZigBee Communication	1 LED, green
Digital Input	14 LEDs, green
Power	
Intra-module Isolation, Field to Logic	3750 V _{DC}
EMS Protection	
ESD (IEC 61000-4-2)	4 kV Contact for Power Line, Communication Line and each Channel, 8 kV Air for Random Point
EFT (IEC 61000-4-4)	4 kV for Power
Surge (IEC 61000-4-5)	3 kV for Power
Power	
Power Consumption	0.72 W Max.
Mechanical	
Flammability	Fire Retardant Materials (UL94-V0 Level)
Dimensions (L x W x H)	87 mm x 33 mm x 110 mm
Installation	DIN-Rail
Environment	
Operating Temperature	-25 ~ +75°C
Storage Temperature	-30 ~ +80°C
Relative Humidity	10 ~ 90% RH, Non-condensing

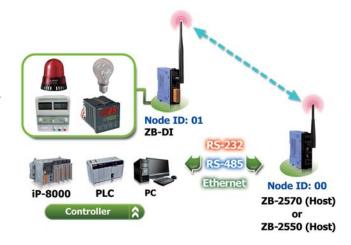
Features

- ISM 2.4 GHz Operating Frequency
- Fully Compliant with 2.4G /ZigBee Specifications
- Wireless Transmission Range up to 700 m (Default)
- Adjustable RF Transmission Output Power
- GUI Configuration Software (Windows Version)
- Supports AES-128 Encryption for the Wireless Communication (Passive)
- Supports ZigBee Repeater Function
- 14 Dry or Wet Contact Digital Input Channels
- Supports 16-bit Counters for Digital Input Channels
- Surge and ESD Protection
- DIN-Rail Mountable



Applications -

Building Automation, Factory Automation, Machine Automation, Remote Maintenance, Remote Diagnosis, Testing Equipment.



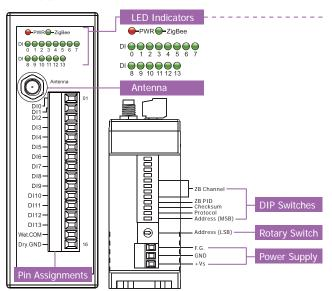
I/O Specifications ____

Digital Input		
Input Channels	14	
Dry Contact (Sink)	On Voltage Level: Close to GND	
	Off Voltage Level: Open	
	Effective Distance for Dry Contact: 500 m Max.	
Wet Contact (Sink/Source)	On Voltage Level: +3.5 Vpc ~ +30 Vpc	
	Off Voltage Level: +1 VDC Max.	
Input Impedance	3 kΩ, 0.33 W	
Counter	Channels: 14	
	Max. Count: 16-bit (65535)	
	Max. Input Frequency: 100 Hz	
	Min. Pulse Width: 5 ms	

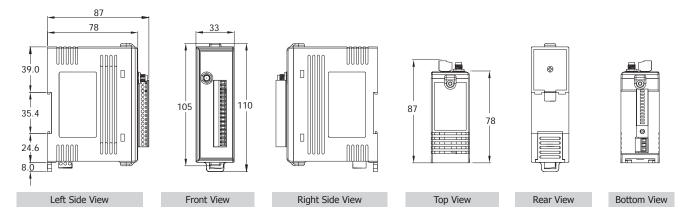
■ Wiring _____

Input Type	ON State LED ON Readback as 1	OFF State LED OFF Readback as 0
	Relay ON	Relay OFF
Dry Contact	↑ □ □ □ Dry.GND □ INx	× Dry.GND
	Voltage > 3.5V	Voltage < 1V
Wet Contact (Source)	- ☐ ☐ ☐ ☐ ☐ ☐ ☐ ☐ ☐ ☐ ☐ ☐ ☐ ☐ ☐ ☐ ☐ ☐ ☐	- ☐ ☐ ☐ Wet.COM INX
	Open Collector ON	Open Collector OFF
Wet Contact (Sink)	+	+

Appearance _____



■ Dimensions (Units: mm) _____



Ordering Information __

ZT-2053 CR Wireless 14-channel Isolated Digital Input Module (RoHS) (Long Range)

Important Note: Zigbee Data Acquisition modules need a Zigbee host converter to coordinate the data transmission route. Please remember to order a ZT-2550, ZT-2570 ZigBee host converter when you purchase Zigbee Data Acquisition products.

Accessories _____

MDR-20-24	24 VDC/1.0 A, 24 W Power Supply with DIN-Rail Mounting	
ZT-2510 CR	ZigBee Repeater (RoHS)	
ZT-2550 CR	RS-485/RS-232 to High Power Amplifier ZigBee Converter (Host) (RoHS)	
ZT-2570 CR	Ethernet/RS-485/RS-232 to High Power Amplifier ZigBee Converter (Host) (RoHS)	

E-mail: sales@icpdas.com Vol. IWCP 20140520